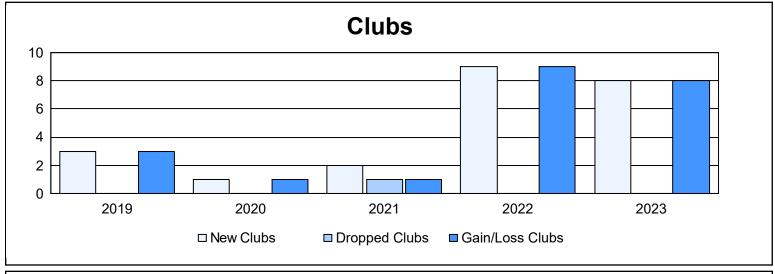
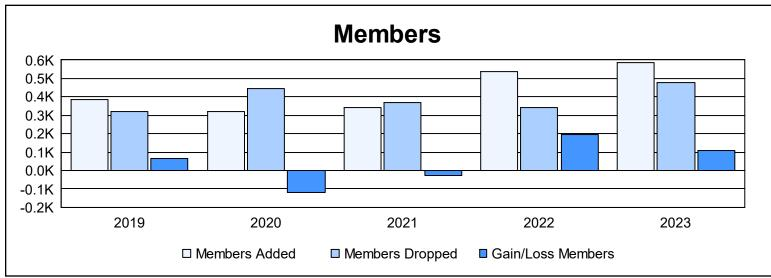
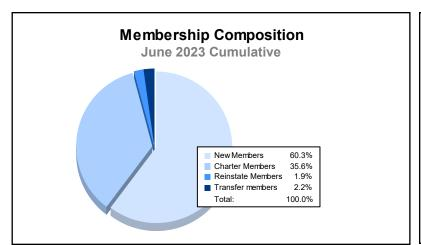
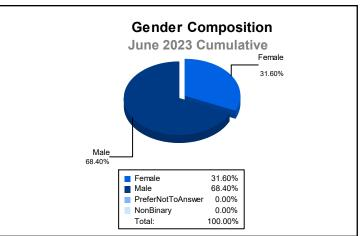
District 303 As of June 2023 Cumulative

Year	New Clubs	Dropped Clubs	Gain/ Loss Clubs	New Members	Charter Members	Reinstate Members	Transfer Members	Total Member Added	Total Members Dropped	Gain/ Loss Members
2018-2019	3	0	3	279	85	11	8	383	318	65
2019-2020	1	0	1	250	32	25	14	321	443	-122
2020-2021	2	1	1	238	66	32	8	344	369	-25
2021-2022	9	0	9	272	241	12	13	538	342	196
2022-2023	8	0	8	353	208	11	13	585	477	108
Average	5	0	4	278	126	18	11	434	390	44









MBR0065 Page 2 of 2 5/10/2024 0:26:54PM